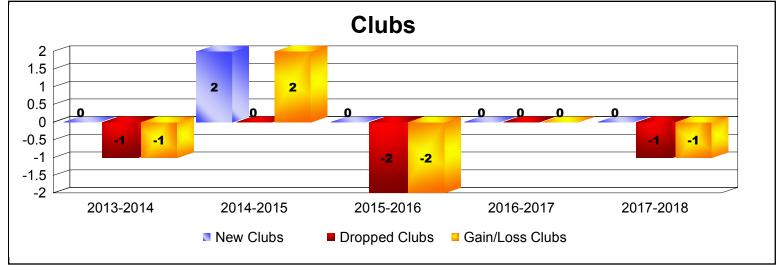
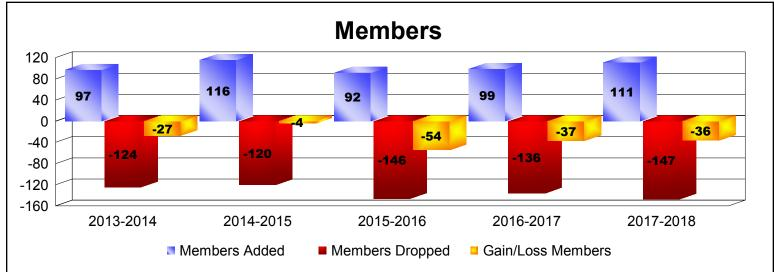
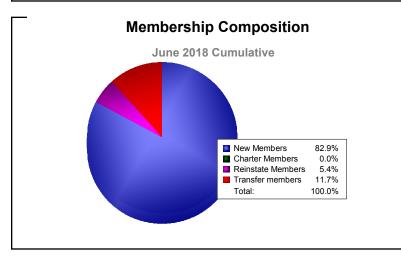
District 14 F

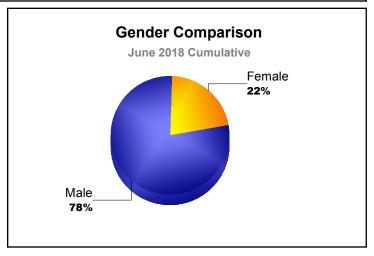
As of June 2018 Cumulative

Year	New Clubs	Dropped Clubs	Gain/ Loss Clubs	New Members	Charter Members	Reinstate Members	Transfer Members	Total Member Added	Total Members Dropped	Gain/ Loss Members
2013-2014	0	-1	-1	90	0	5	2	97	-124	-27
2014-2015	2	0	2	68	44	1	3	116	-120	-4
2015-2016	0	-2	-2	80	4	3	5	92	-146	-54
2016-2017	0	0	0	96	0	1	2	99	-136	-37
2017-2018	0	-1	-1	92	0	6	13	111	-147	-36
Average	0	-1	0	85	10	3	5	103	-135	-32









MBR0065 Page 1 of 1 8/27/2018 9:21:09AM